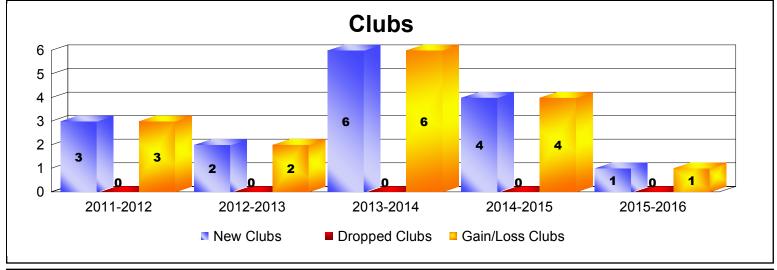
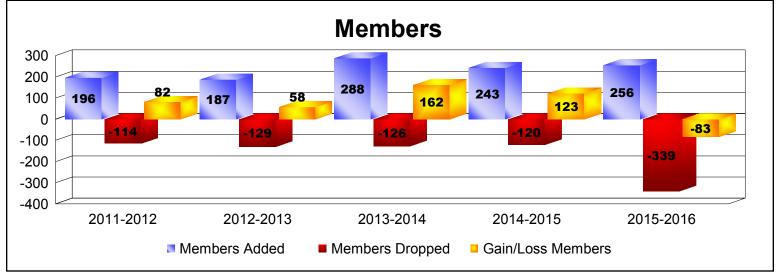
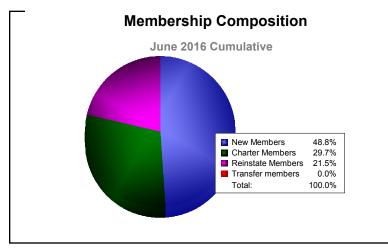
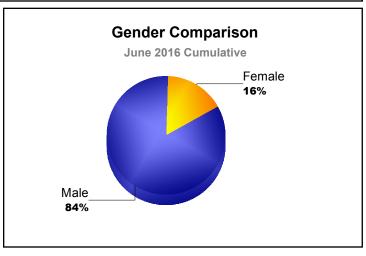
Year	New Clubs	Dropped Clubs	Gain/ Loss Clubs	New Members	Charter Members	Reinstate Members	Transfer Members	Total Member Added	Total Members Dropped	Gain/ Loss Members
2011-2012	3	0	3	69	96	31	0	196	-114	82
2012-2013	2	0	2	98	61	26	2	187	-129	58
2013-2014	6	0	6	114	166	8	0	288	-126	162
2014-2015	4	0	4	109	132	1	1	243	-120	123
2015-2016	1	0	1	125	76	55	0	256	-339	-83
Average	3	0	3	103	106	24	1	234	-166	68



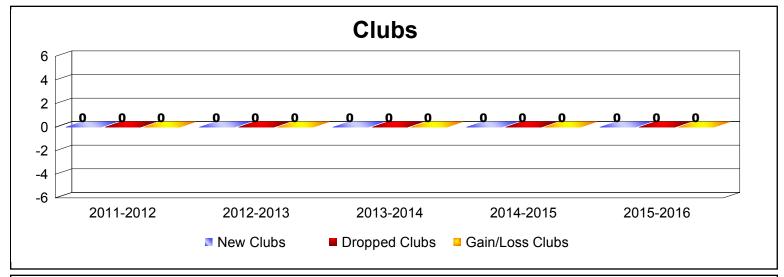


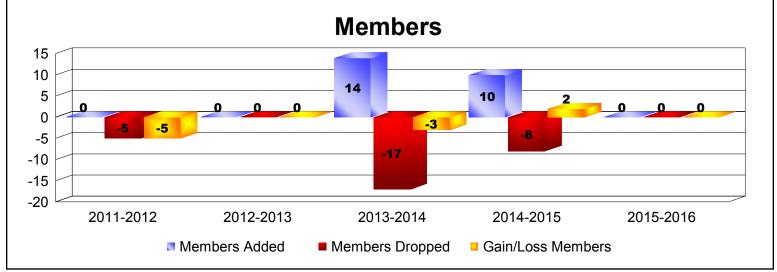


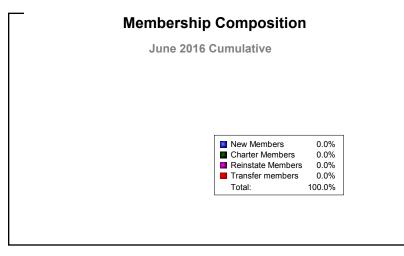


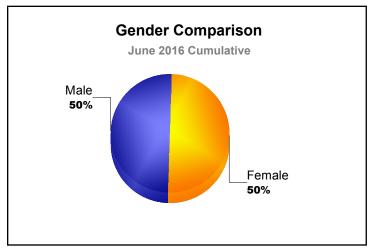
MBR0065 Page 1 of 11 9/15/2016 10:44:45AM

Year	New Clubs	Dropped Clubs	Gain/ Loss Clubs	New Members	Charter Members	Reinstate Members	Transfer Members	Total Member Added	Total Members Dropped	Gain/ Loss Members
2011-2012	0	0	0	0	0	0	0	0	-5	-5
2012-2013	0	0	0	0	0	0	0	0	0	0
2013-2014	0	0	0	2	5	7	0	14	-17	-3
2014-2015	0	0	0	9	0	1	0	10	-8	2
2015-2016	0	0	0	0	0	0	0	0	0	0
Average	0	0	0	2	1	2	0	5	-6	-1



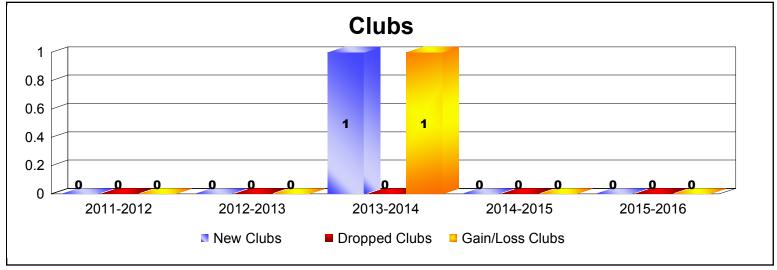


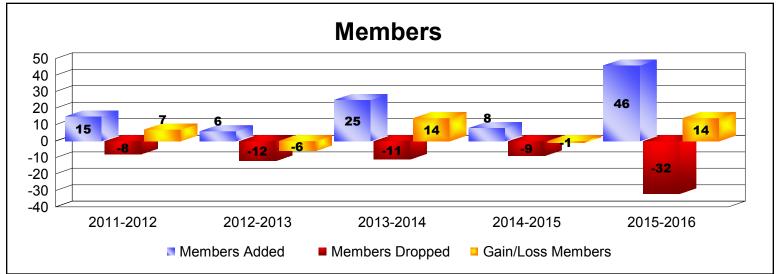


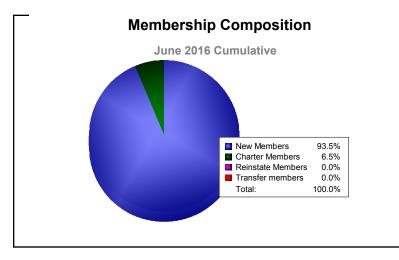


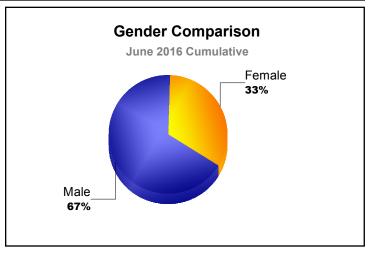
MBR0065 Page 2 of 11 9/15/2016 10:44:45AM

Year	New Clubs	Dropped Clubs	Gain/ Loss Clubs	New Members	Charter Members	Reinstate Members	Transfer Members	Total Member Added	Total Members Dropped	Gain/ Loss Members
2011-2012	0	0	0	14	0	1	0	15	-8	7
2012-2013	0	0	0	6	0	0	0	6	-12	-6
2013-2014	1	0	1	5	20	0	0	25	-11	14
2014-2015	0	0	0	7	0	1	0	8	-9	-1
2015-2016	0	0	0	43	3	0	0	46	-32	14
Average	0	0	0	15	5	0	0	20	-14	6



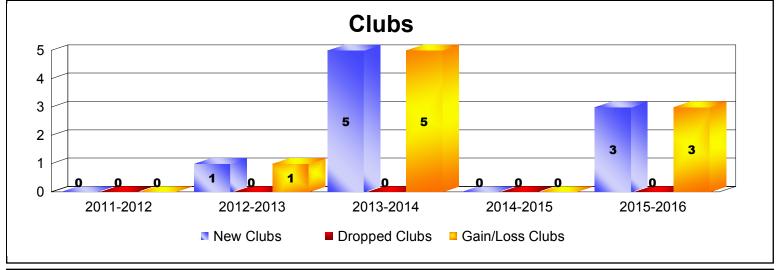


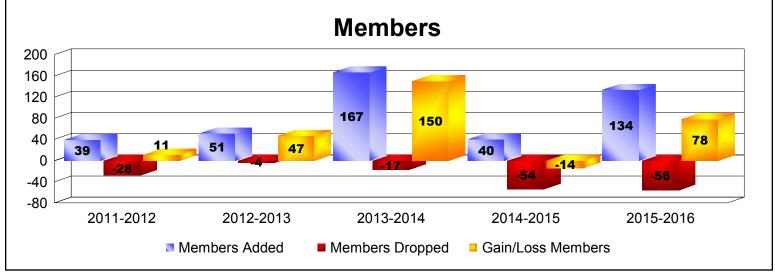


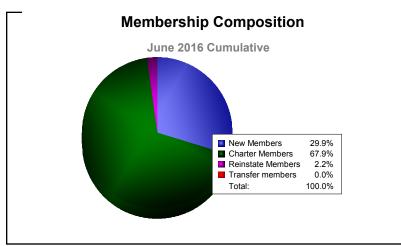


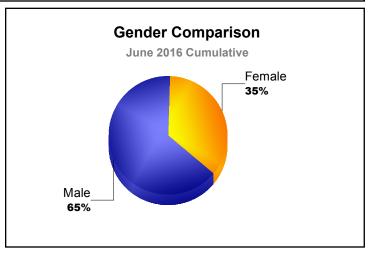
MBR0065 Page 3 of 11 9/15/2016 10:44:45AM

Year	New Clubs	Dropped Clubs	Gain/ Loss Clubs	New Members	Charter Members	Reinstate Members	Transfer Members	Total Member Added	Total Members Dropped	Gain/ Loss Members
2011-2012	0	0	0	21	0	18	0	39	-28	11
2012-2013	1	0	1	26	23	1	1	51	-4	47
2013-2014	5	0	5	25	142	0	0	167	-17	150
2014-2015	0	0	0	40	0	0	0	40	-54	-14
2015-2016	3	0	3	40	91	3	0	134	-56	78
Average	2	0	2	30	51	4	0	86	-32	54



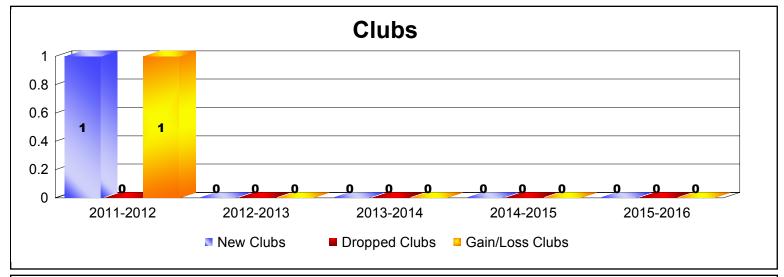


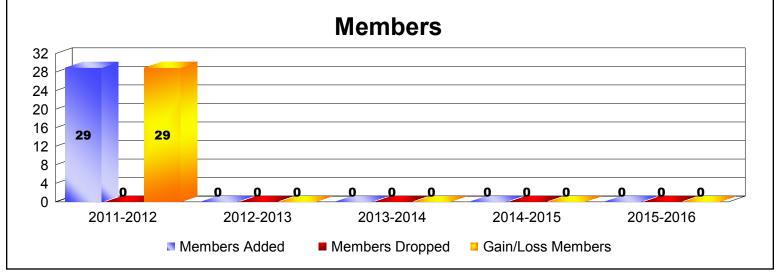


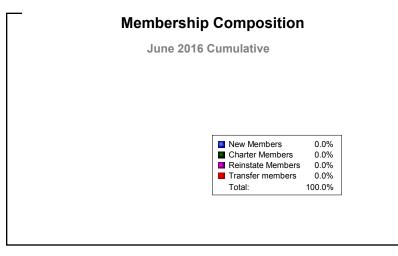


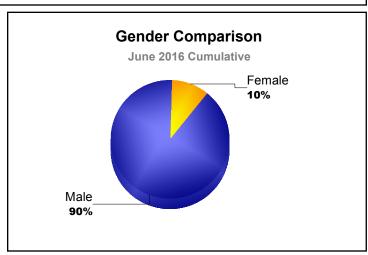
MBR0065 Page 4 of 11 9/15/2016 10:44:45AM

Year	New Clubs	Dropped Clubs	Gain/ Loss Clubs	New Members	Charter Members	Reinstate Members	Transfer Members	Total Member Added	Total Members Dropped	Gain/ Loss Members
2011-2012	1	0	1	0	29	0	0	29	0	29
2012-2013	0	0	0	0	0	0	0	0	0	0
2013-2014	0	0	0	0	0	0	0	0	0	0
2014-2015	0	0	0	0	0	0	0	0	0	0
2015-2016	0	0	0	0	0	0	0	0	0	0
Average	0	0	0	0	6	0	0	6	0	6



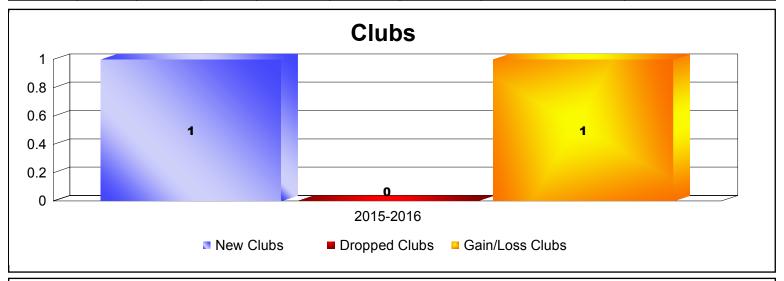


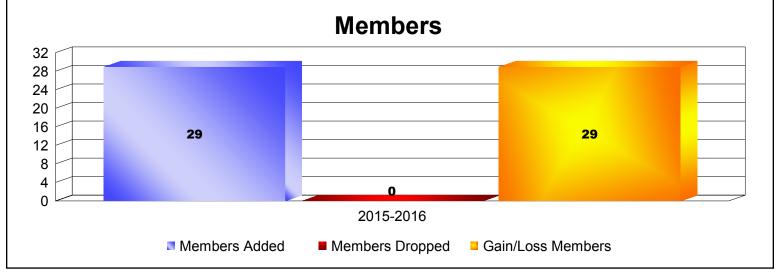


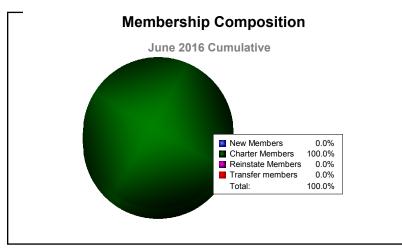


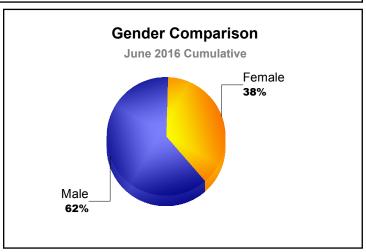
MBR0065 Page 5 of 11 9/15/2016 10:44:45AM

Year	New Clubs	Dropped Clubs	Gain/ Loss Clubs	New Members	Charter Members	Reinstate Members	Transfer Members	Total Member Added	Total Members Dropped	Gain/ Loss Members
2015-2016	1	0	1	0	29	0	0	29	0	29
Average	1	0	1	0	29	0	0	29	0	29



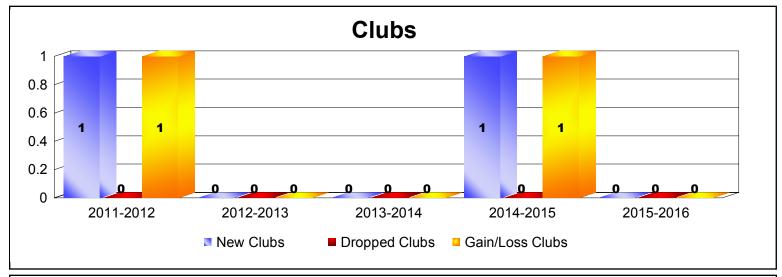


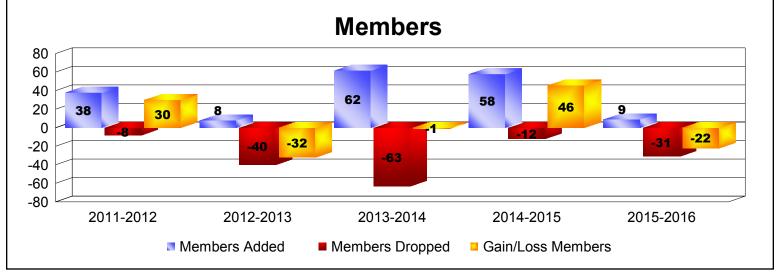


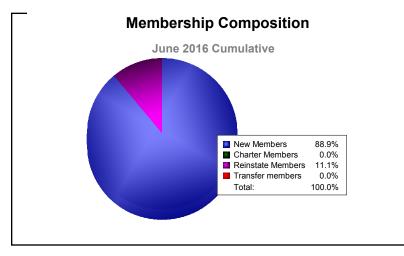


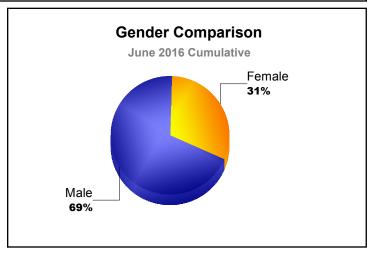
MBR0065 Page 6 of 11 9/15/2016 10:44:45AM

Year	New Clubs	Dropped Clubs	Gain/ Loss Clubs	New Members	Charter Members	Reinstate Members	Transfer Members	Total Member Added	Total Members Dropped	Gain/ Loss Members
2011-2012	1	0	1	7	31	0	0	38	-8	30
2012-2013	0	0	0	8	0	0	0	8	-40	-32
2013-2014	0	0	0	34	20	7	1	62	-63	-1
2014-2015	1	0	1	30	24	3	1	58	-12	46
2015-2016	0	0	0	8	0	1	0	9	-31	-22
Average	0	0	0	17	15	2	0	35	-31	4



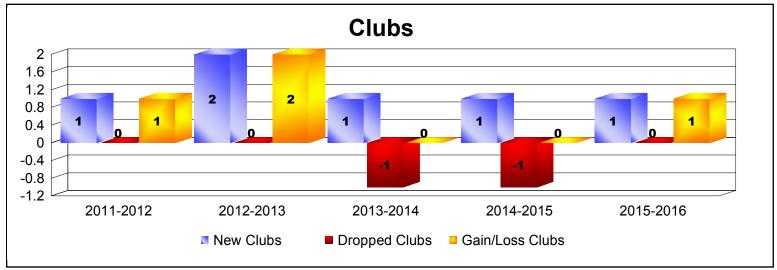


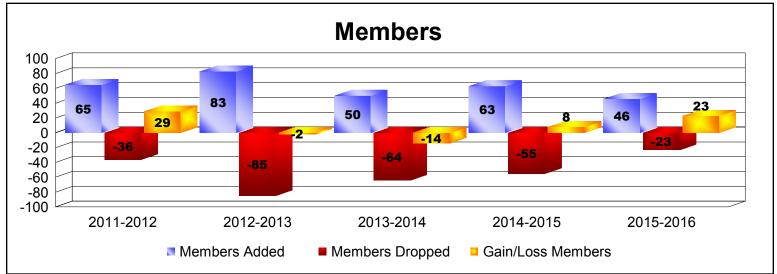


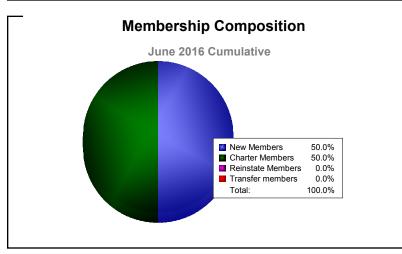


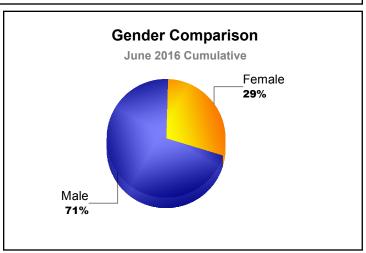
MBR0065 Page 7 of 11 9/15/2016 10:44:45AM

Year	New Clubs	Dropped Clubs	Gain/ Loss Clubs	New Members	Charter Members	Reinstate Members	Transfer Members	Total Member Added	Total Members Dropped	Gain/ Loss Members
2011-2012	1	0	1	32	28	2	3	65	-36	29
2012-2013	2	0	2	18	64	1	0	83	-85	-2
2013-2014	1	-1	0	10	35	5	0	50	-64	-14
2014-2015	1	-1	0	23	40	0	0	63	-55	8
2015-2016	1	0	1	23	23	0	0	46	-23	23
Average	1	0	1	21	38	2	1	61	-53	9



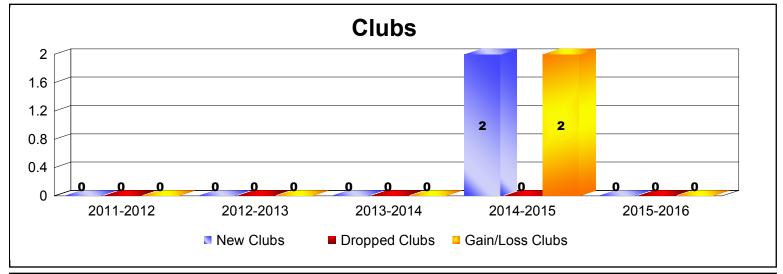


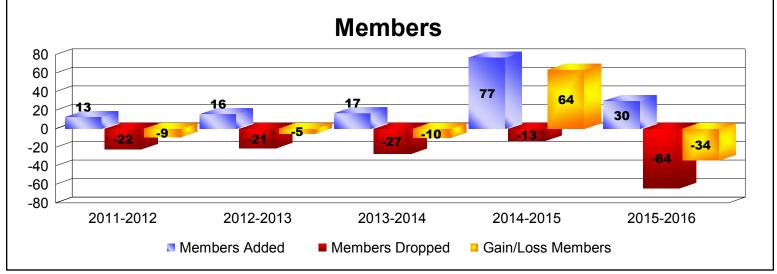


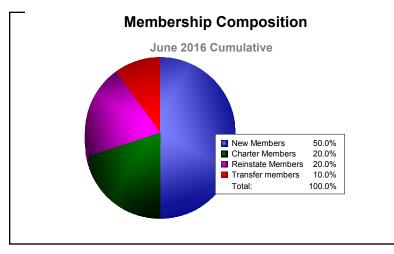


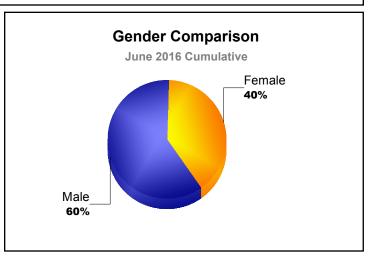
MBR0065 Page 8 of 11 9/15/2016 10:44:45AM

Year	New Clubs	Dropped Clubs	Gain/ Loss Clubs	New Members	Charter Members	Reinstate Members	Transfer Members	Total Member Added	Total Members Dropped	Gain/ Loss Members
2011-2012	0	0	0	7	0	4	2	13	-22	-9
2012-2013	0	0	0	15	0	1	0	16	-21	-5
2013-2014	0	0	0	17	0	0	0	17	-27	-10
2014-2015	2	0	2	26	48	2	1	77	-13	64
2015-2016	0	0	0	15	6	6	3	30	-64	-34
Average	0	0	0	16	11	3	1	31	-29	1



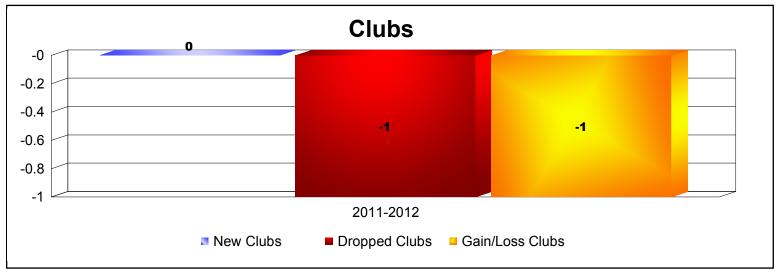


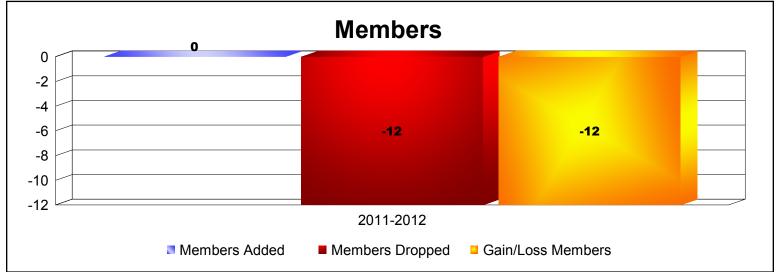


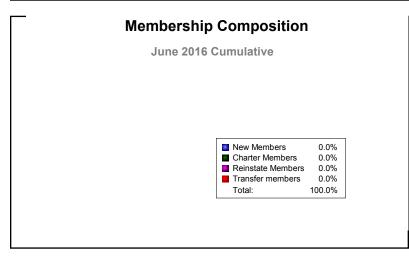


MBR0065 Page 9 of 11 9/15/2016 10:44:45AM

Year	New Clubs	Dropped Clubs	Gain/ Loss Clubs	New Members	Charter Members	Reinstate Members	Transfer Members	Total Member Added	Total Members Dropped	Gain/ Loss Members
2011-2012	0	-1	-1	0	0	0	0	0	-12	-12
Average	0	-1	-1	0	0	0	0	0	-12	-12



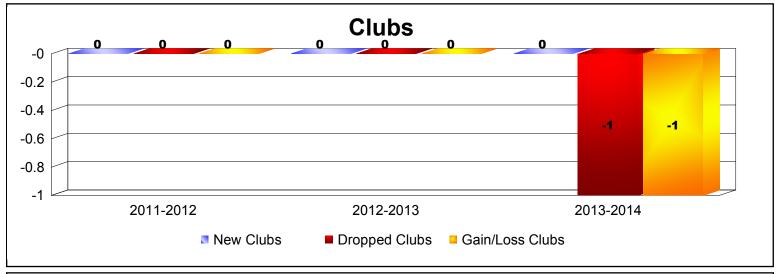


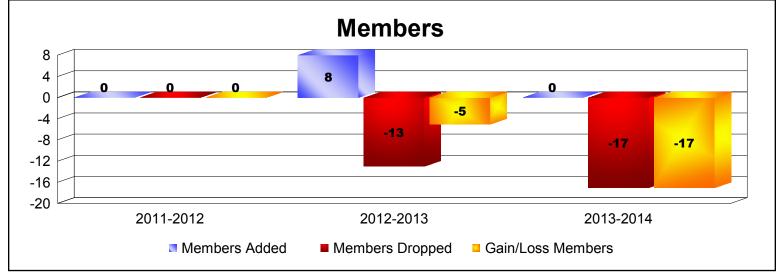




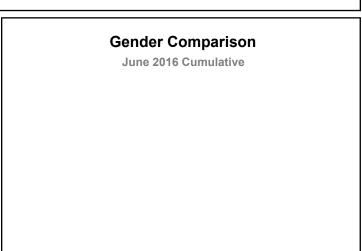
MBR0065 Page 10 of 11 9/15/2016 10:44:45AM

Year	New Clubs	Dropped Clubs	Gain/ Loss Clubs	New Members	Charter Members	Reinstate Members	Transfer Members	Total Member Added	Total Members Dropped	Gain/ Loss Members
2011-2012	0	0	0	0	0	0	0	0	0	0
2012-2013	0	0	0	8	0	0	0	8	-13	-5
2013-2014	0	-1	-1	0	0	0	0	0	-17	-17
Average	0	0	0	3	0	0	0	3	-10	-7









MBR0065 Page 11 of 11 9/15/2016 10:44:45AM